

Carl Emmerson

13 October 2020

@TheIFS

Managing elevated debt







Debt interest low as a share of revenues

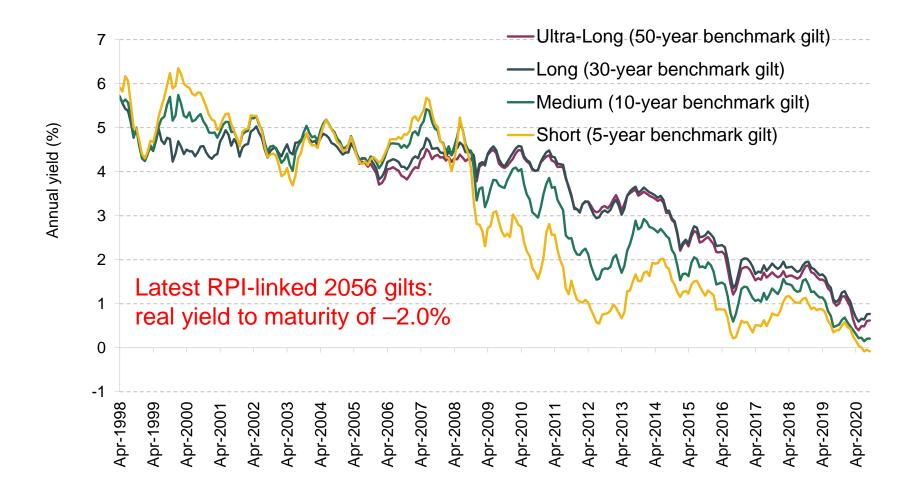




Notes and sources: see IFS Green Budget: October 2020 Figure 4.14.

Falling UK bond yields over time

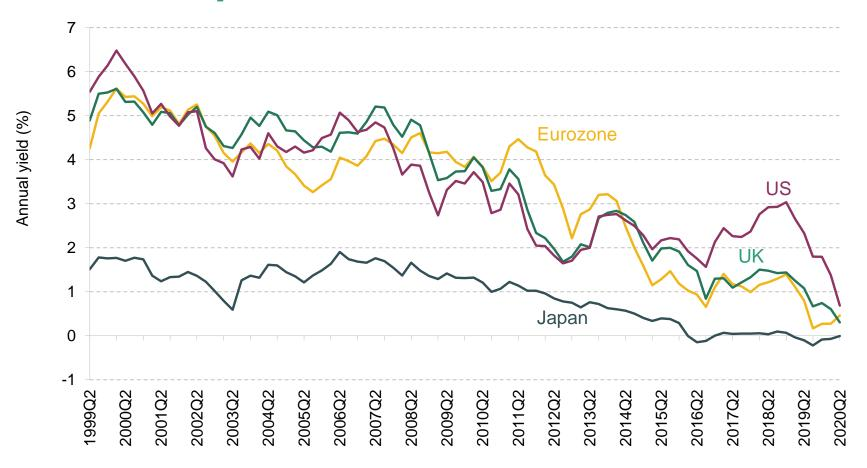




Notes and sources: see IFS Green Budget: October 2020 Figure 5.11.

UK, US and Eurozone gilt yields now at Japanese levels

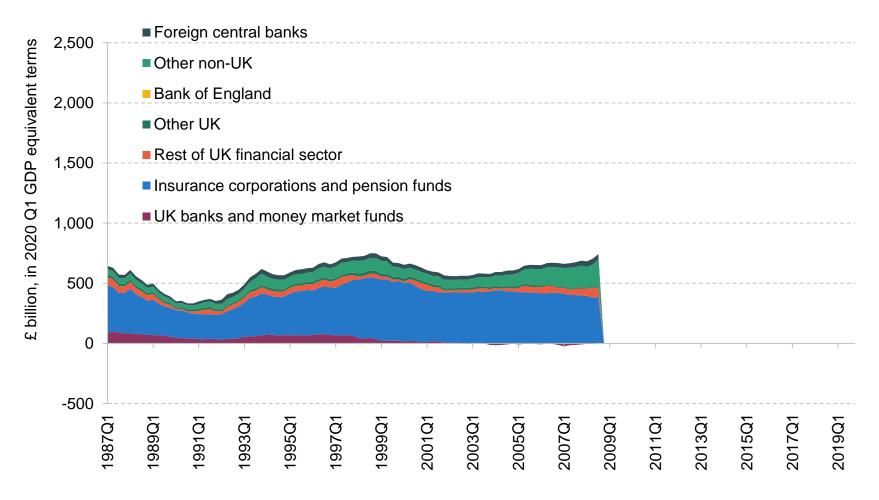




Notes and sources: see IFS Green Budget: October 2020 Figure 5.12.

Who holds public debt?

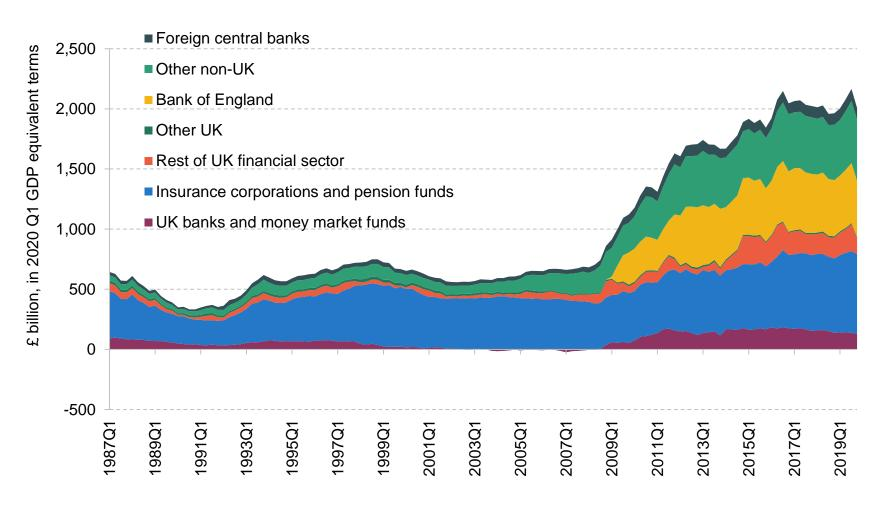




Notes and sources: see IFS Green Budget: October 2020 Figure 5.3.

Who holds public debt?





Notes and sources: see IFS Green Budget: October 2020 Figure 5.3.

Cheaper and shorter debt



- Since March expansion of QE ≈ net debt issuance
- Leads to debt being effectively financed at Bank Rate
 - debt interest spending ↓ : by £16bn in the current year, compared to £10bn forecast in March
 - maturity ↓: 1ppt on rates would add £19bn to debt interest spending, up from £11bn forecast in March 2020

Conclusions: how best to manage elevated debt?



- Risk is that gilt yields increase but revenues do not
- Chancellor should signal that he:
 - takes the long-run health of the public finances seriously
 - respects MPC independence and will not water down the inflation target to help public finances
- Tilting issuance towards long dated index-linked gilts would
 - lock in the real cost of more debt
 - signal that won't resort to inflation to try to reduce the real value of government debt