

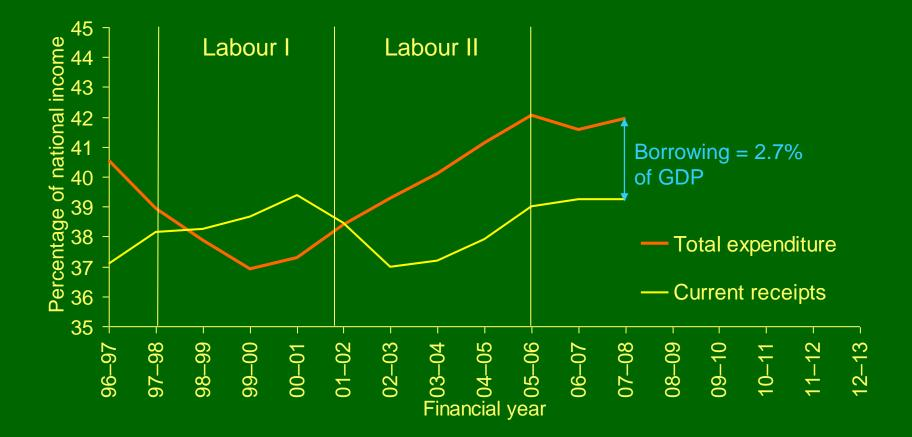
### CSR 2007: Not the final settlement?

#### Carl Emmerson Institute for Fiscal Studies

Presentation to LGA Conference, "the comprehensive spending review", Tuesday 23<sup>rd</sup> October 2007 www.ifs.org.uk/budgets/pbr2007/index.php



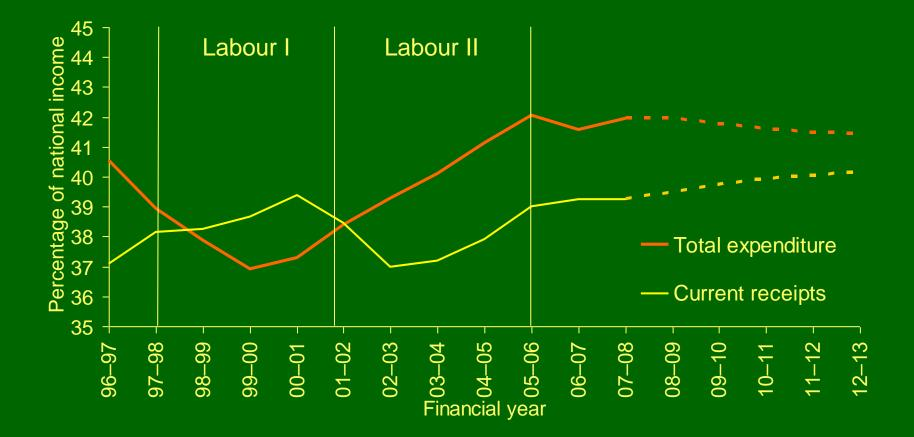
### The big picture: Labour's record



Source: HM Treasury



### The big picture: going forwards





# A challenging spending review

Av. annual increase (%)	Current	Capital	Total
2007 CSR	+1.9	+4.4	+2.1



# A challenging spending review

Av. annual increase (%)	Current	Capital	Total
2007 CSR	+1.9	+4.4	+2.1
Labour			
April 1999 to March 2008	+3.6	+15.7	+4.0
April 1997 to March 1999	-0.3	+6.8	-0.2



# A challenging spending review

Av. annual increase (%)	Current	Capital	Total
2007 CSR	+1.9	+4.4	+2.1
Labour			
April 1999 to March 2008	+3.6	+15.7	+4.0
April 1997 to March 1999	-0.3	+6.8	-0.2
Conservatives			
April 1979 to March 1997	+1.7	-5.0	+1.5

© Institute for Fiscal Studies, 2007



### What is a spending cut?





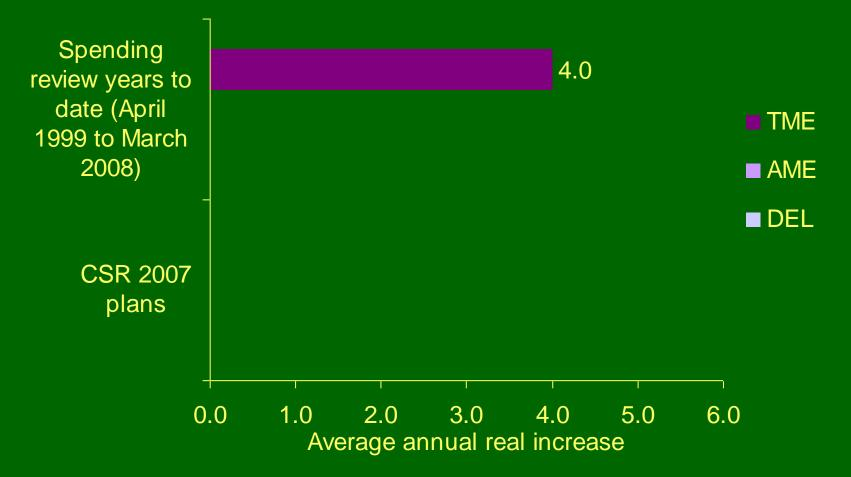
### What is a spending cut?



"The Conservative Party is committed to making cash cuts of £35 billion from Labour's public spending plans – cuts so large they could only be found from cutting deep into front-line public services, including schools, hospitals and the police."

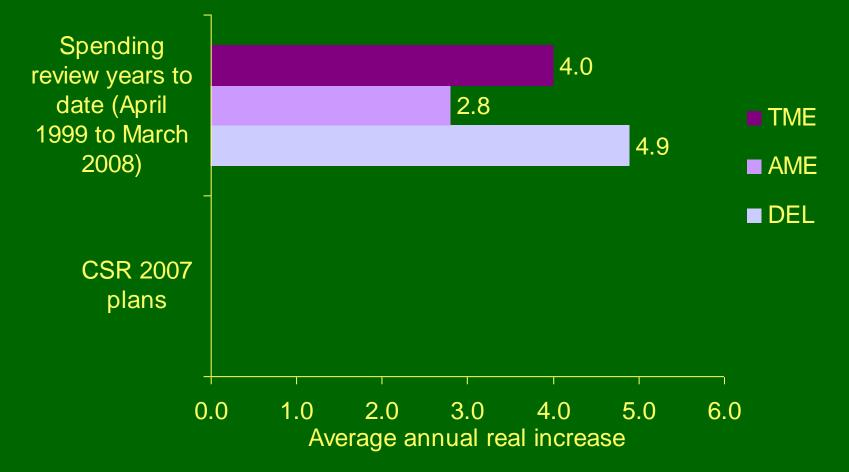
(Alistair Darling, 17 March 2005)





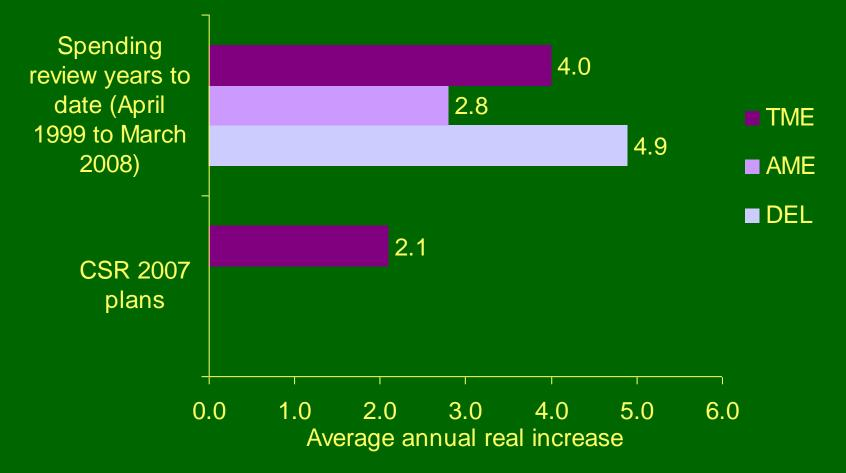
© Institute for Fiscal Studies, 2007



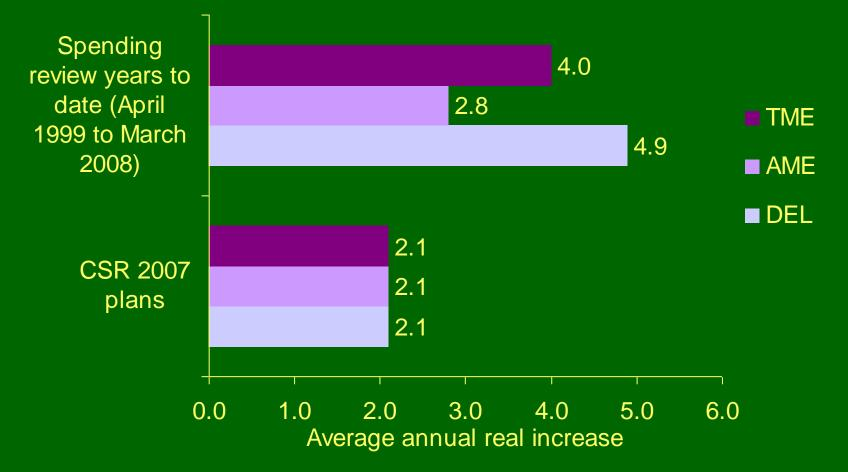


© Institute for Fiscal Studies, 2007

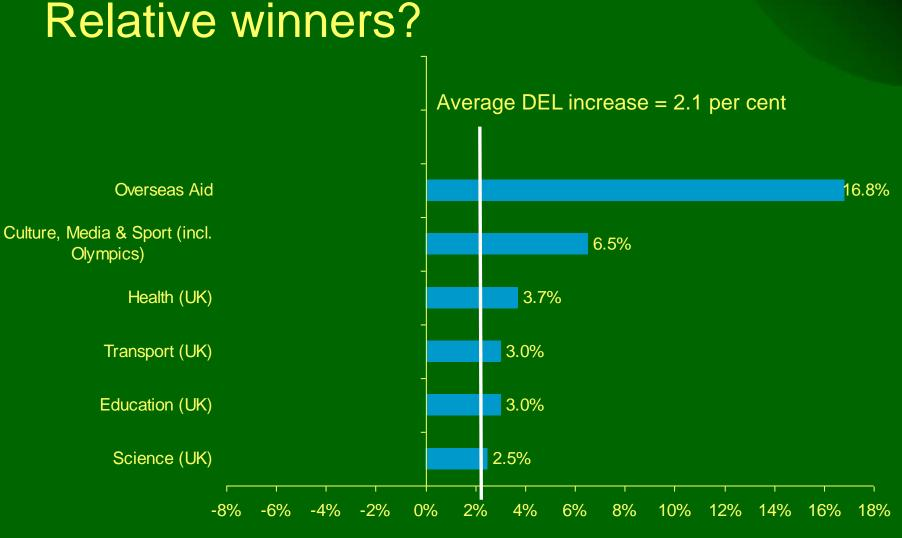










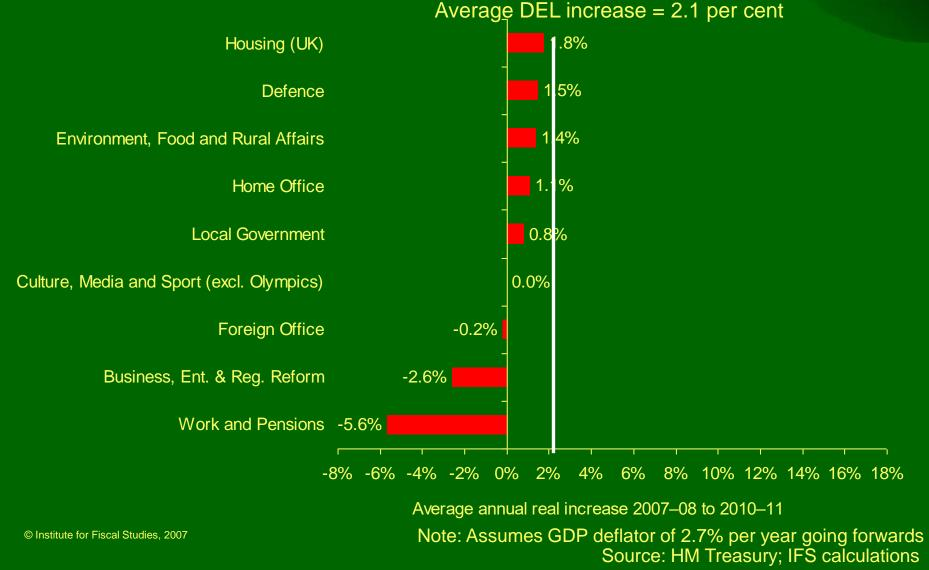


Average annual real increase 2007–08 to 2010–11

© Institute for Fiscal Studies, 2007

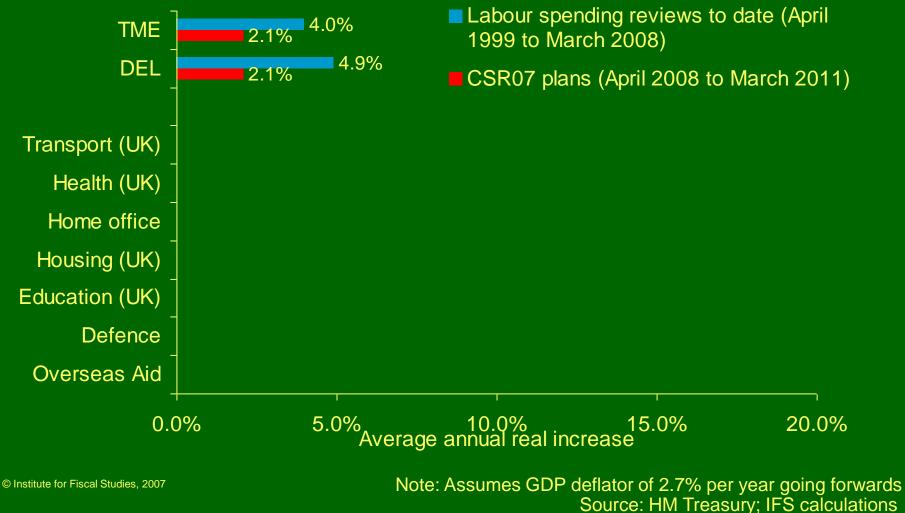


### **Relative losers?**



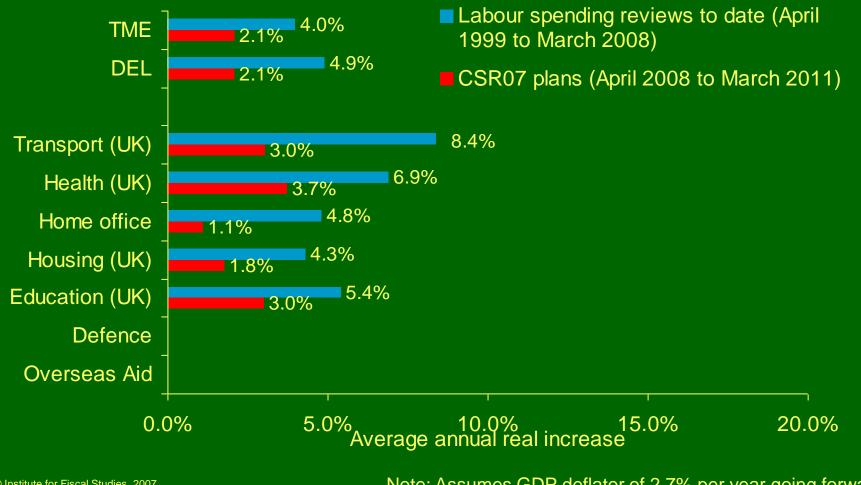


## Winners and losers?





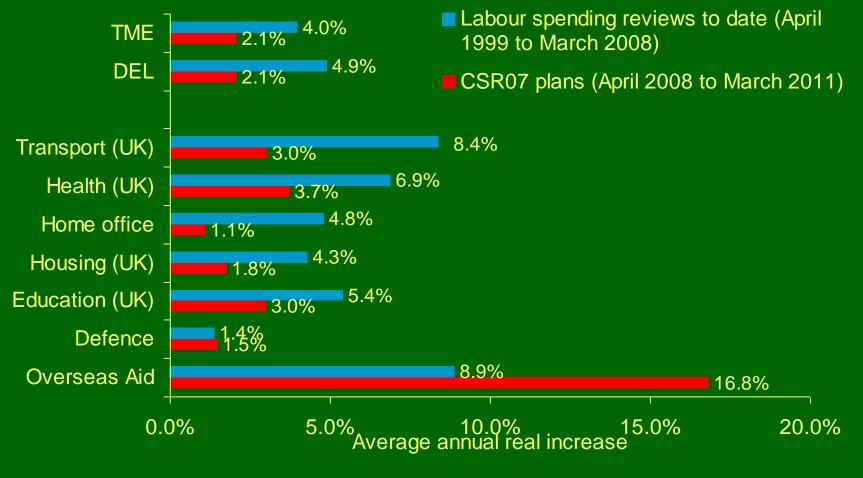
## Winners and losers?



© Institute for Fiscal Studies, 2007

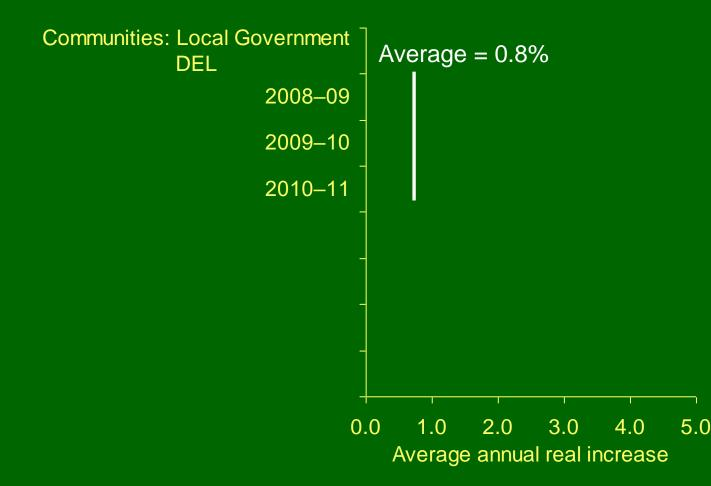


## Winners and losers?



© Institute for Fiscal Studies, 2007

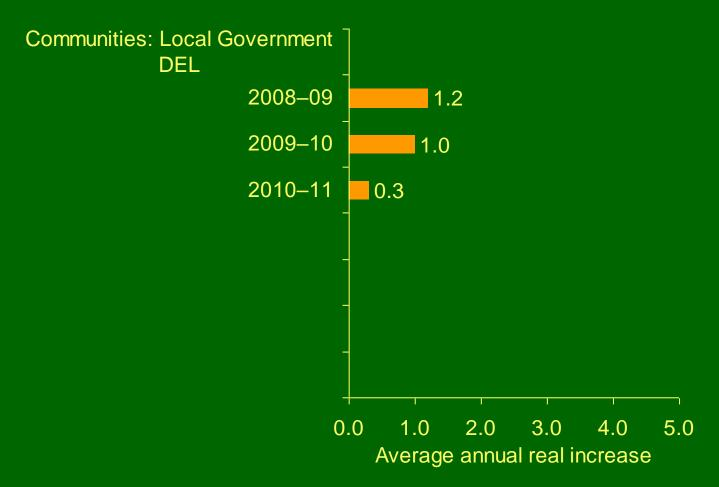




© Institute for Fiscal Studies, 2007

Note: Assumes GDP deflator of 2.7% per year going forwards Source: HM Treasury; Department for Communities and Local Government; IFS calculations

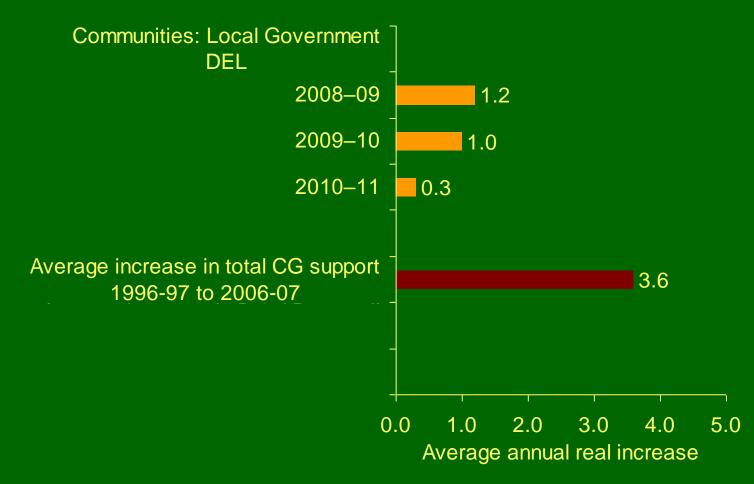




© Institute for Fiscal Studies, 2007

Note: Assumes GDP deflator of 2.7% per year going forwards Source: HM Treasury; Department for Communities and Local Government; IFS calculations

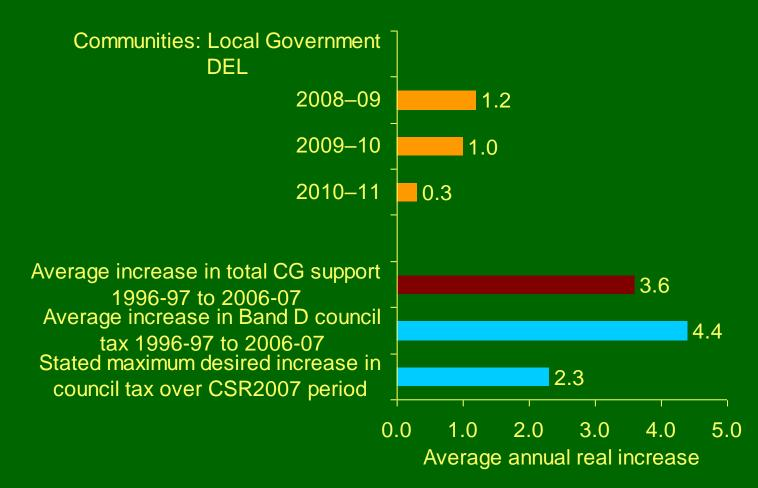




© Institute for Fiscal Studies, 2007

Note: Assumes GDP deflator of 2.7% per year going forwards Source: HM Treasury; Department for Communities and Local Government; IFS calculations





© Institute for Fiscal Studies, 2007

Note: Assumes GDP deflator of 2.7% per year going forwards Source: HM Treasury; Department for Communities and Local Government; IFS calculations



# UK health spending



Average annual real increase



### Health spending shortfall?

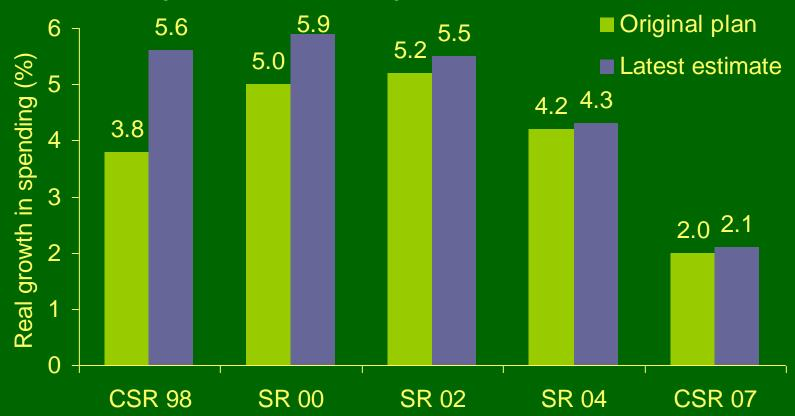
- CSR 2007 settlement below Wanless 2002 recommendations for 2010–11
  - £2bn under "fully engaged" scenario
  - £3bn under "solid progress" scenario
  - £6bn under "slow uptake" scenario

Wanless (2007) "neither the assumed rate of productivity improvement nor the changes in personal behaviour that the more optimistic scenarios in the 2002 review envisaged have been achieved"



### But plans could be topped up?

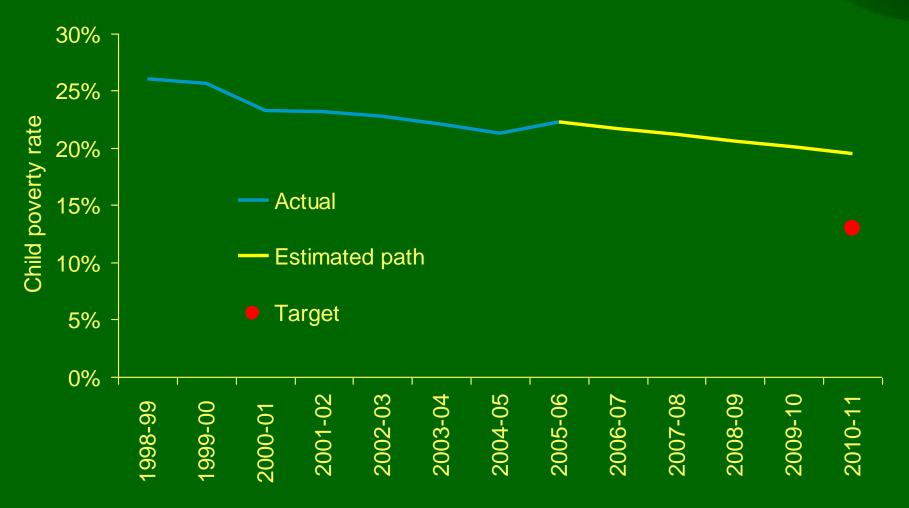
**Departmental Expenditure Limits** 



Note: Initial plans adjusted for subsequent inflation Source: HM Treasury



### The 2010 child poverty target





### Conclusions

- Spending growth considerably slower than Labour's spending reviews to date
  - growth in DELs planned to slow from 4.9% p.a. to 2.1% p.a.
- Might prove incompatible with aspirations for public services and child poverty
- Plans could be topped up

- higher spending likely to require greater tax revenues



### CSR 2007: Not the final settlement?

#### Carl Emmerson Institute for Fiscal Studies

Presentation to LGA Conference, "the comprehensive spending review", Tuesday 23<sup>rd</sup> October 2007 www.ifs.org.uk/budgets/pbr2007/index.php