

Spending Review 2004

IFS Press Briefing

www.ifs.org.uk/conferences/spending_review2004. shtml

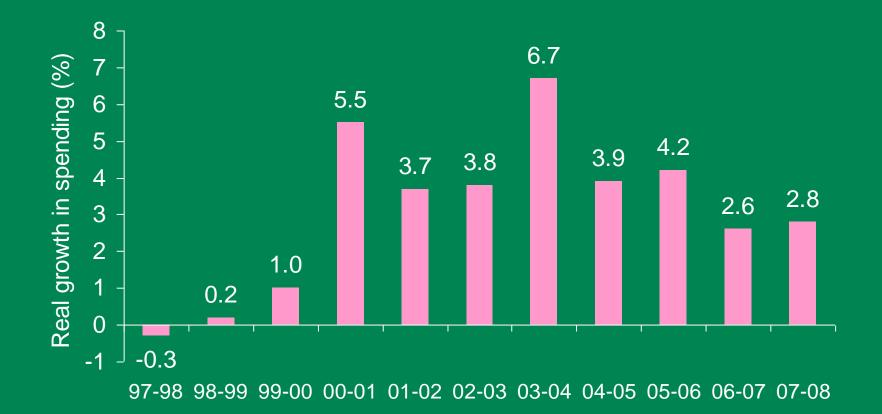


Public spending

Carl Emmerson



Total spending growth





Breakdown of spending growth





Winners and losers? (3 years)

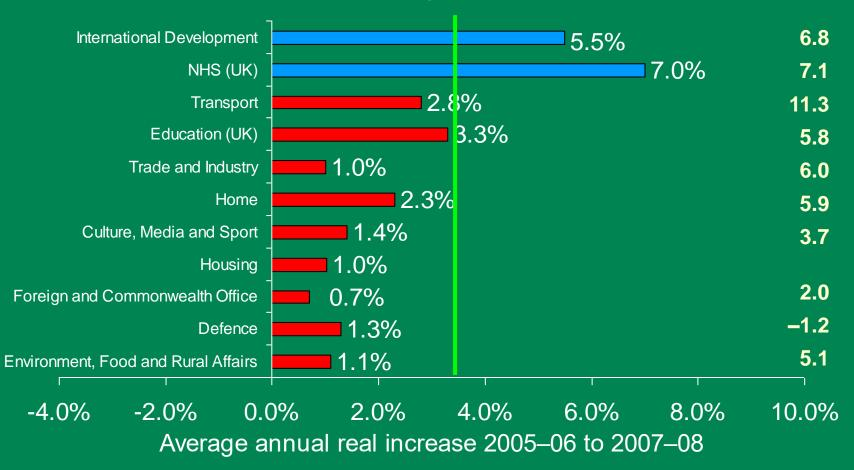
International Development 9.2% NHS (UK) 7.1% 4.5% Transport 3.9% Education (UK) Trade and Industry 2.8% 2.6% Home Culture, Media and Sport 2.3% 1.9% Housing Foreign and Commonwealth Office 1.4% 1.3% Defence Environment, Food and Rural Affairs 1.2% -4.0% -2.0% 0.0% 2.0% 4.0% 6.0% 8.0% 10.0% Average annual real increase 2004–05 to 2007–08

Average DEL increase = 4.1 per cent



Winners and losers? (2 years)

Average DEL increase = 3.4 per cent





Plans and outturns: TME





Plans and outturns: DEL



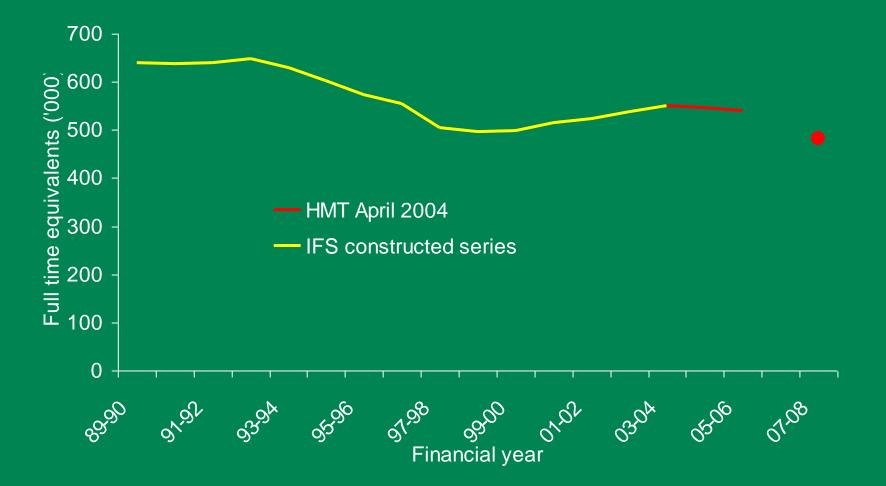


Plans and outturns: AME



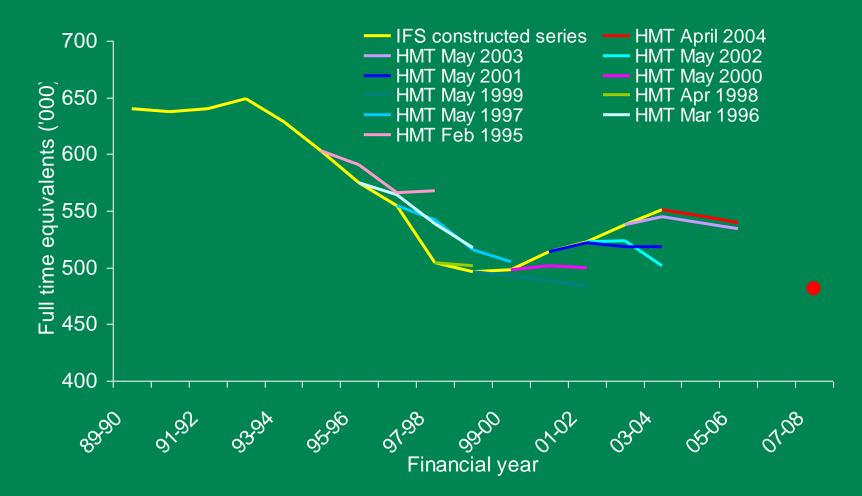


Civil service numbers over time



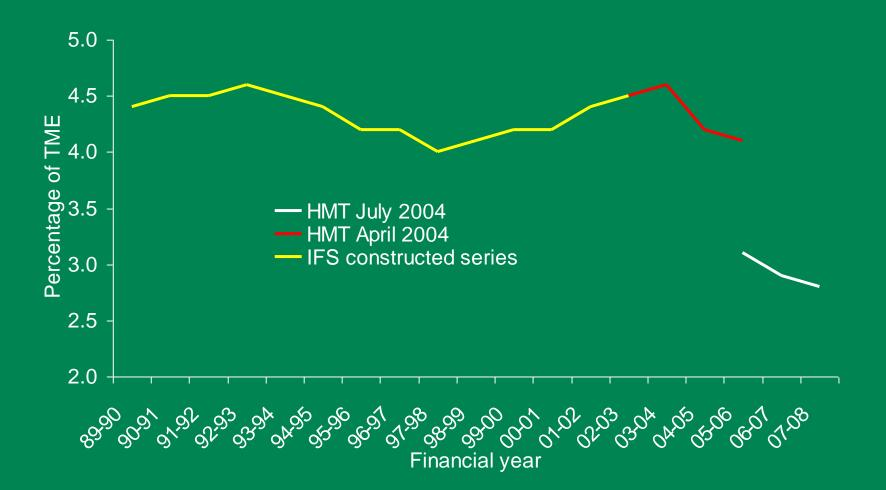


Civil service numbers over time



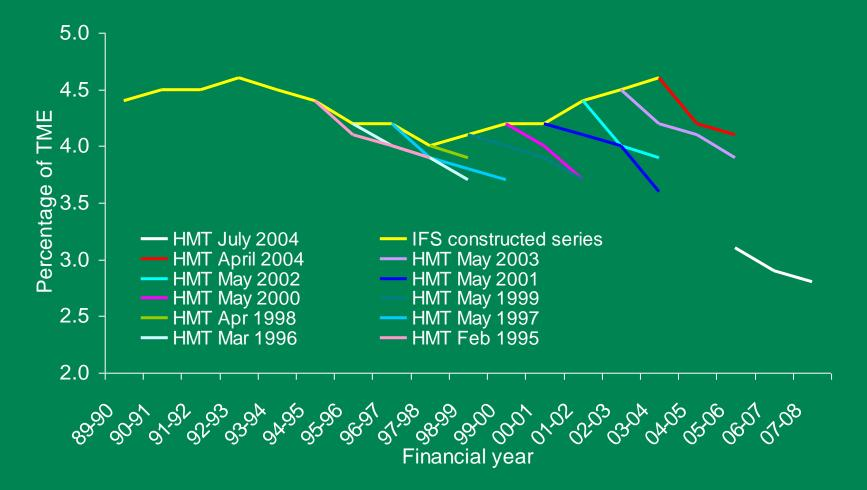


Admin spending





Admin spending: 10th time lucky?





Conclusions

- Slower spending growth in 06-07 & 07-08
 - NHS and defence relatively protected, slowdown in spending growth in all other areas
 - Greater efficiency growth needed for public services to improve at same rate
- Previous projections have:
 - Underestimated growth in total public spending
 - Overestimated administrative savings



The new child poverty targets

Alissa Goodman



Background

"The Government's long-term economic ambition is to halve child poverty by the end of the next decade as the Government moves forward with its commitment to end child poverty in Britain within the next twenty years"

• Pre-Budget Report, 1999



The new child poverty targets

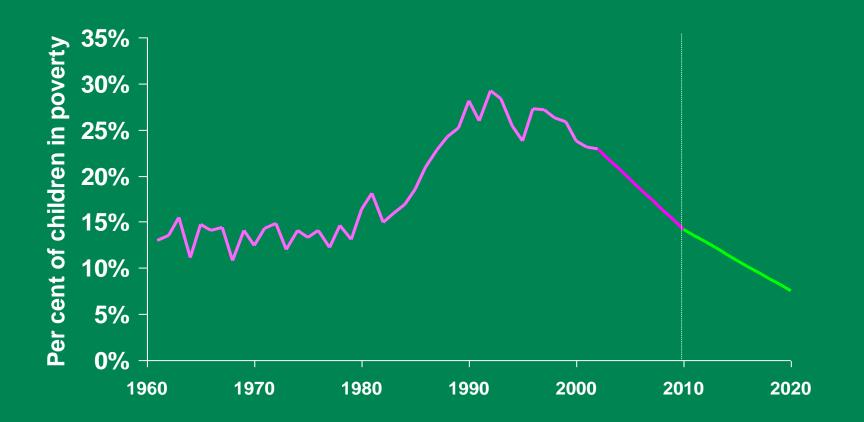
Relative low income

"Halve the number of children in relative low-income households between 1998-99 and 2010-11 on the way to eradicating child poverty by 2020"

 Material deprivation Target will be set in 2006 when data becomes available

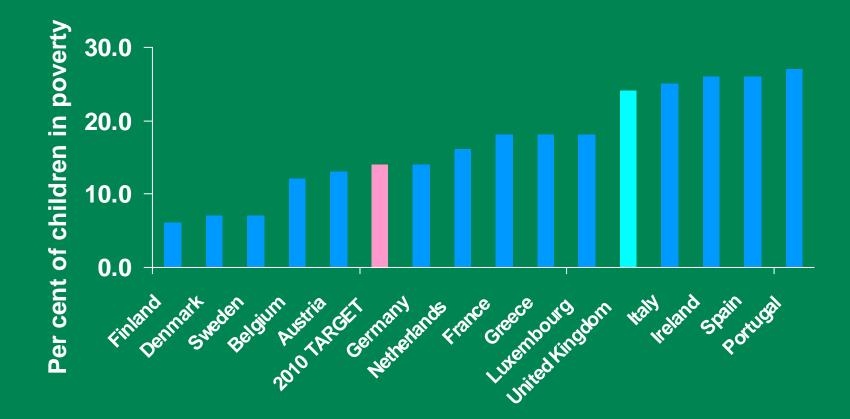


Meeting the target





Moving up the EU-15 league?



Source: European Community Household Panel, 2001

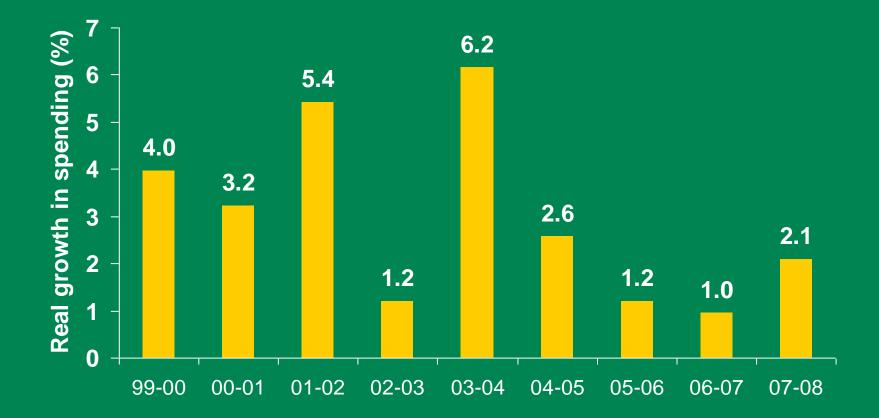


More public spending needed?

- Child tax credit will need to be up-rated with earnings growth beyond 2005
- Not factored into SR2004 projections for AME?



Growth in social security spending



Note: Includes expenditure on tax credits Source: HM Treasury



More public spending needed?

- Child tax credit will need to be up-rated with earnings growth beyond 2005
- Not factored into SR2004 projections for AME?
- Longer-term policies to change underlying income distribution also necessary



Conclusions

- Very ambitious target
- Returns child poverty to pre-Thatcher era
- Full costs not included in SR2004?



Spending Review 2004

IFS Press Briefing

www.ifs.org.uk/conferences/spending_review2004.shtml